



## **Cambridge International Examinations**

Cambridge International Advanced Level

CANDIDATE NAME								
CENTRE NUMBER					CANDIDATE NUMBER			
CHEMISTRY								9701/42
Paper 4 Structu	red Ques	tions			Oct	ober/N	loven	nber 2015
								2 hours
Candidates answ	wer on the	Question F	Paper.					
Additional Mater	rials:	Data Bookle	et					

#### **READ THESE INSTRUCTIONS FIRST**

Write your Centre number, candidate number and name on all the work you hand in.

Write in dark blue or black pen.

You may use an HB pencil for any diagrams or graphs.

Do not use staples, paper clips, glue or correction fluid.

DO **NOT** WRITE IN ANY BARCODES.

#### Section A

Answer all questions.

#### **Section B**

Answer all questions.

Electronic calculators may be used.

You may lose marks if you do not show your working or if you do not use appropriate units.

A Data Booklet is provided.

At the end of the examination, fasten all your work securely together. The number of marks is given in brackets [ ] at the end of each question or part question.

For Exami	iner's Use
1	
2	
3	
4	
5	
6	
7	
8	
9	
10	
Total	

This document consists of 19 printed pages and 1 blank page.



# **Section A**

Answer **all** the questions in the spaces provided.

1	(a)	Cal	cium has atomic number 20.	
		Cor	mplete the electronic structures for a	a e e e e e e e e e e e e e e e e e e e
		calc	cium atom,	1s <sup>2</sup> 2s <sup>2</sup> 2p <sup>6</sup>
		cald	cium ion in the +2 oxidation state.	1s <sup>2</sup> 2s <sup>2</sup> 2p <sup>6</sup> [1]
	(b)	Cal	cium nitrate, Ca(NO <sub>3</sub> ) <sub>2</sub> , is used in fe	rtilisers and can be prepared by an acid-base reaction.
		Wri	te an equation for the preparation o	f calcium nitrate by an acid-base reaction.
				[1]
	(c)	(i)	When anhydrous calcium nitrate is	heated strongly, it decomposes to leave a white solid.
			Identify this white solid and sugges	et another observation for this reaction.
				[1]
		(ii)	The ease of thermal decomposition	n of the Group II nitrates <b>decreases</b> down the group.
			Explain this trend.	

.....[2]

			3						
(d)	(i)	What is	s meant by the term standard enthalpy change	e of hydration, $\Delta h$	H <sup>⊕</sup> <sub>hyd</sub> ?				
					[2				
	(ii)		e following data to calculate the lattice energy, ay find it helpful to construct an energy cycle.	∆H <sup>e</sup> <sub>latt</sub> , of calcium					
			enthalpy change	value					
			$\Delta H_{\text{hyd}}^{\Theta} (\text{Ca}^{2+}(g))$	-1650 kJ mol <sup>-1</sup>					
			$\Delta H_{\text{hyd}}^{\bullet} (NO_3^-(g))$	-314 kJ mol <sup>-1</sup>					
			enthalpy change of solution for Ca(NO <sub>3</sub> ) <sub>2</sub> (s)	–19 kJ mol <sup>–1</sup>					
(e)	Sug		ard enthalpy change of hydration for Ba <sup>2+</sup> , $\Delta H_{\rm h}^{\rm e}$ an explanation for why the $\Delta H_{\rm hyd}^{\rm e}$ of the Ba <sup>2+</sup> ion	$\Delta H_{\rm latt}^{\rm e}$ Ca(NO <sub>3</sub> ) <sub>2</sub> (s) =of hydration for Ba <sup>2+</sup> , $\Delta H_{\rm hyd}^{\rm e}$ (Ba <sup>2+</sup> (g)), is –1305 k y the $\Delta H_{\rm hyd}^{\rm e}$ of the Ba <sup>2+</sup> ion is <b>less</b> exothermic that					

[Total: 12]

**2 (a)** Complete the table to show the number of **unpaired** electrons in the outer shell of each of the gaseous atoms, Na to Ar.

	Na	Mg	Al	Si	Р	S	Cl	Ar
number of unpaired electrons								

[3]

[3]

(b) (i) Complete the table for the reactions of two Period 3 chlorides with water.

Period 3 chloride	observations	pH of solution formed
$\operatorname{SiC} l_4$		
PCl <sub>5</sub>		

(ii)	Write an equation for the reaction between $\mathrm{SiC}\mathit{l}_{4}$ and $\mathrm{H}_{2}\mathrm{O}$ .	
		[1]
	[Tota	l: 7]

3

				T4
				[1
) In aqueous so	olution, iron can form	n complex ions wh	nich contain ligands	S.
(i) Name the	e <i>type of bonding</i> tha	nt occurs betweer	n a ligand and a tra	nsition element.
				[1
Complete	the following specie the table by placing can act as a ligand o	a tick (✓) in the		n to indicate whether the
	species	can act as a ligand	cannot act as a ligand	
	NO <sub>3</sub> -			
	BF <sub>3</sub>			
	H <sub>2</sub> NCH <sub>2</sub> CH <sub>2</sub> NH <sub>2</sub>			
	NH <sub>4</sub> <sup>+</sup>			
				[2
Cu <sup>2+</sup> (aq). Use this infor	mation and the <i>Data</i>	a <i>Booklet</i> to sugg	est the formula of	those of copper(II) ions
Cu <sup>2+</sup> (aq).  Use this infor	mation and the <i>Data</i>	a <i>Booklet</i> to sugg	est the formula of type of reaction ta	those of copper( $\mathrm{II}$ ) ions
Cu <sup>2+</sup> (aq).  Use this infor	mation and the <i>Data</i> ch of the following rea	a Booklet to sugg actions. State the formula of r	est the formula of type of reaction ta	those of copper(II) ions the manganese species king place in each case
Cu <sup>2+</sup> (aq).  Use this infor formed in each	mation and the <i>Data</i> ch of the following rea	a Booklet to sugg actions. State the formula of r	est the formula of type of reaction ta	those of copper(II) ions the manganese species king place in each case

FT.....

[Total: 9]

4 In aqueous solution, 2-chloro-2-methylpropane,  $(CH_3)_3CCl$ , reacts with sodium hydroxide, NaOH. This is a nucleophilic substitution reaction.

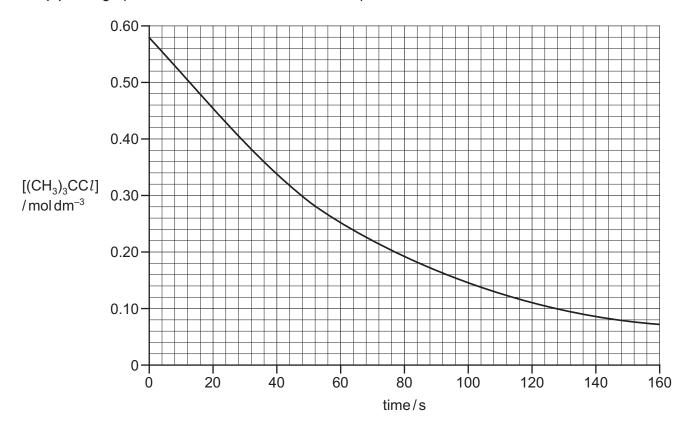
$$(CH_3)_3CCl(aq) + NaOH(aq) \rightarrow (CH_3)_3COH(aq) + NaCl(aq)$$

(a) Show the mechanism for this reaction. Include all necessary curly arrows, lone pairs and relevant dipoles.

[3]

The rate of this reaction was investigated using a **large excess** of sodium hydroxide.

**(b)** The graph below shows the results of the experiment.



The reaction is first order with respect to $[(CH_3)_3CCl]$ . This can be confirmed from the graph using half-lives.
(i) What is meant by the half-life of a reaction?
[1]
(ii) Calculate the half-life for this reaction. Show all your working and show clearly any construction lines on the graph.
[1]
(iii) What would be the effect on the half-life of this reaction if the initial concentration o $[(CH_3)_3CCl]$ was <b>doubled</b> ?
[1]
(c) (i) Use the graph in (b) to determine the rate of reaction at 80 s. Show all your working.
rate = units [2
The rate equation for this reaction is shown.
$rate = k[(CH_3)_3CCl]$
(ii) Calculate the value of the rate constant, <i>k</i> , for this reaction and give its units.
k = units [1
[Total: 9

_						_	
5	v	ic	$\sim$	metal	liم	alan	nont
.)	^	1.5	$\boldsymbol{\alpha}$	meiai	ш.	CICII	10:111

(a)	(i)	Draw a fully	/ labelled	diagram	to	show	how	the	standard	electrode	potential,	Еө,	of
		$X^{2+}(aq)/X(s)$	could be	measured	١.								

			[4]
(ii)	What are the conditions needed for the potential?	value measured to be a <b>standard</b> electron	ode
			[1]
(iii)	State the charge carriers that transfer curr	ent through	
	the solutions,	the wire	[1]

		9	
(b)		n electrochemical cell was set up consisting of an $\mathbf{X}^{2+}(aq)/\mathbf{X}(s)$ half-cell ( $E^{\circ} = -6.80\text{V}$ ).	-0.40 V) and
	(i)	Write an equation for the reaction that would take place if the electrodes of the connected by a wire.	nis cell were
			[1]
	Wh	hen the current was allowed to pass for a period of time,	
	•	the Ag electrode gained 1.30 g in mass, the electrode made of metal <b>X</b> lost 0.67 g in mass.	
	(ii)	Calculate the $A_r$ of metal $\mathbf{X}$ ; hence suggest an identity for $\mathbf{X}$ . Show all your working. Use of the <i>Data Booklet</i> is relevant to this question.	
		<b>X</b> is	[4]
			[Total: 11]

- 6 Boron forms many useful compounds.
  - (a) The compound diborane,  $B_2H_6$ , can be used as a rocket fuel. It can be prepared by the reaction of boron trifluoride,  $BF_3$ , with sodium borohydride,  $NaBH_4$ .

Balance this equation.

.....
$$BF_3$$
 + ..... $NaBH_4$   $\rightarrow$  ..... $B_2H_6$  + ..... $NaBF_4$  [1]

**(b)** Primary and secondary alcohols can be formed by the reaction of carbonyl compounds with NaBH<sub>4</sub>, which is a source of hydride ions, H<sup>-</sup>.

Complete the mechanism for the reaction of butanone with hydride ions, H<sup>-</sup>, and draw the intermediate in the box. Include all necessary curly arrows and relevant dipoles.

[3]

(c) Borane, BH<sub>3</sub>, is used to synthesise alcohols from alkenes. The reaction occurs in two steps.

The  $BH_2$  group from  $BH_3$  bonds to the **least** substituted carbon atom of the double bond, and the remaining H from  $BH_3$  bonds to the other carbon.

(i) Suggest the *type of reaction* in step 1.

.....[1]

(ii) The diol Y can be prepared by the same method.

Draw the structure of the **diene** which could be used to prepare diol **Y**.

(i) Describe the structure of and bonding in benzene, C<sub>6</sub>H<sub>6</sub>.

(ii) Describe the structure of and bonding in benzene, C<sub>6</sub>H<sub>6</sub>.

(iii) In borazine, B<sub>3</sub>N<sub>3</sub>H<sub>6</sub>, the boron and nitrogen atoms alternate around the ring. Each ring atom has a single hydrogen atom bonded to it.

All boron-nitrogen bonds in borazine are 0.144 nm in length, whereas in simple compounds B–N and B=N bond lengths are 0.154 nm and 0.136 nm respectively.

[1]

[Total: 10]

Suggest and draw the structure of borazine.

7 (a) Sunset Yellow is a yellow colouring agent used in food and drinks, which can be made by the following route.

In step 3 of this synthesis, a phenol-like compound, **S**, reacts with intermediate **T** made from amine **R**.

Assume that the –SO<sub>3</sub>-Na<sup>+</sup> group does not react.

Sunset Yellow

Suggest structures for compounds **R**, **S** and **T** and draw them in the boxes above. [3] Suggest reagents and conditions for step 1, ..... step 2. [3]

(iii) What type of organic salt is formed in step 2?

(b) Compound  ${\bf W}$  has the following structure.

$$H_2N$$
 $O$ 
 $NH_2$ 

(	(i)	How many	$\sigma$ and $\pi$ bor	nds are prese	nt in a	molecule	of W?
١		1 10 11 111011	O dila 10 DO	iac are prece	11 III G	molocalo	0.

σ bonds	$\pi$ bonds	2

(ii) The products of the reactions of **W** with cold HC*l* and with CH<sub>3</sub>CH<sub>2</sub>Br are soluble in water but **not** in organic solvents.

Complete the table for these reactions of  $\boldsymbol{W}.$ 

reagent	structure of product (molecular formula given)	type of reaction
HC1	$(C_4H_9N_2OCl)$	
CH₃CH₂Br	(C <sub>6</sub> H <sub>13</sub> N <sub>2</sub> BrO)	

[3]

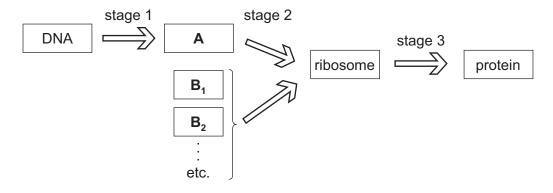
[Total: 12]

### **Section B**

Answer **all** the questions in the spaces provided.

**8** (a) The sequence of bases in DNA is a code for the order of amino acids in the primary structure of proteins.

The diagram represents the stages involved in the formation of a protein from DNA.



(i) Identify the biochemical structures,  $\bf A$  and  $\bf B_1$ ,  $\bf B_2$  etc.

biochemical structure	identity
Α	
<b>B</b> <sub>1</sub> , <b>B</b> <sub>2</sub> etc.	

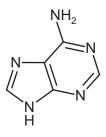
[2]

(ii) Name the biochemical processes involved in stages 1 and 3.

process	name of biochemical process
stage 1	
stage 3	

[1]

(b) Adenine is an integral part of DNA.



adenine

		adenine	
	(i)	State the molecular formula of adenine.	
			[1]
	(ii)	Identify the three <b>other</b> nitrogenous bases in DNA.	
			[1]
	(iii)	DNA has a double helical structure that consists of two strands linked together.	
		What type of bonding exists between the	
		phosphate and sugar groups within a DNA strand,	
		different bases on the two strands?	 [2]
			[—]
(c)	The	breakdown of adenosine triphosphate, ATP, provides the energy for many cellular reaction	ns.
		ATP + $H_2O \rightarrow ADP + P_i$	
	Wh	at type of chemical reaction is this?	
			[1]
(d)	orga	ay crystallography can be useful in obtaining information about the structures of lar anic molecules, such as ATP. The technique involves X-rays interacting with the electro in the molecule.	_
	(i)	Which element in the molecule of ATP will interact most strongly with the X-ray beam?	
			[1]
	(ii)	Explain why X-ray crystallography will <b>not</b> detect hydrogen atoms.	
			[1]

[Total: 10]

**9** (a) Some metals are essential to biochemical processes.

Complete the following table naming one metal in each case.

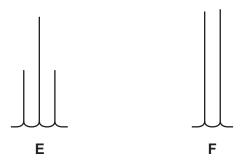
biochemical process	metal
haemoglobin in oxygen transport	
transmission of nerve impulses	
enzyme cofactor	

[2]

(b)		zymes are a special type of protein molecule that catalyse biochemical reactions.
		[3
(c)	hun	ulfide bonds play an important role in the stability of some proteins such as the keratin in nan hair. e amino acid involved in the formation of a disulfide bond is cysteine, H <sub>2</sub> NCH(CH <sub>2</sub> SH)CO <sub>2</sub> H
	(i)	At which level of protein structure (primary, secondary, tertiary) are disulfide bonds formed?
	(ii)	Use a functional group in cysteine to show how disulfide bonds are formed.
(	(iii)	[1] What type of chemical reaction is this?
		[1

(d) The NMR spectrum of cysteine,  $H_2NCH(CH_2SH)CO_2H$ , shows five absorptions.

After shaking a solution of cysteine with a few drops of  $D_2O$ , the NMR spectrum shows **only two** absorptions, **E** and **F**, shown below.



(i)	Identify the <b>two</b> types of protons responsible for the absorptions <b>E</b> and <b>F</b> .	
	E	
	F	
		[1]
(ii)	State and explain the splitting patterns of the absorptions <b>E</b> and <b>F</b> .	
	E	
	F	
		[2]
		[-]
	[Total:	11]

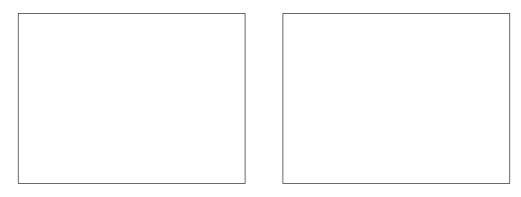
10 (a) Aspartame is an artificial sweetener that has the structure shown below.

(i) Draw a circle around each chiral centre in aspartame.

[1]

In the stomach, aspartame is hydrolysed by acid to form three organic products.

- (ii) On the diagram above, use arrows to indicate the **two** bonds that would be hydrolysed in the stomach. [2]
- (iii) Draw the structures of the **three** products formed after complete acid hydrolysis of aspartame.





[3]

(b)	Aspartame is soluble in water.
	By referring to the structure of aspartame, explain why it is soluble in water.
	[2]
(c)	Recently, nanotechnology has been involved in the development of a new natural sweetener, <i>Nano Sugar</i> , extracted from sugar cane.
	What is the approximate width of a nanoparticle?
	[1]
	[Total: 9]

### **BLANK PAGE**

Permission to reproduce items where third-party owned material protected by copyright is included has been sought and cleared where possible. Every reasonable effort has been made by the publisher (UCLES) to trace copyright holders, but if any items requiring clearance have unwittingly been included, the publisher will be pleased to make amends at the earliest possible opportunity.

To avoid the issue of disclosure of answer-related information to candidates, all copyright acknowledgements are reproduced online in the Cambridge International Examinations Copyright Acknowledgements Booklet. This is produced for each series of examinations and is freely available to download at www.cie.org.uk after the live examination series.

Cambridge International Examinations is part of the Cambridge Assessment Group. Cambridge Assessment is the brand name of University of Cambridge Local Examinations Syndicate (UCLES), which is itself a department of the University of Cambridge.