

Cambridge International Examinations

Cambridge International General Certificate of Secondary Education

PHYSICAL SC	IENCE		0652/51
CENTRE NUMBER		CANDIDATE NUMBER	
CANDIDATE NAME			

Additional Materials: As listed in the Confidential Instructions.

READ THESE INSTRUCTIONS FIRST

Candidates answer on the Question Paper.

Write your Centre number, candidate number and name on all the work you hand in.

Write in dark blue or black pen.

You may use an HB pencil for any diagrams or graphs.

Do not use staples, paper clips, glue or correction fluid.

DO NOT WRITE IN ANY BARCODES.

Answer all questions.

Electronic calculators may be used.

You may lose marks if you do not show your working or if you do not use appropriate units.

Notes for Use in Qualitative Analysis for this paper are printed on page 12.

At the end of the examination, fasten all your work securely together.

The number of marks is given in brackets [] at the end of each question or part question.

For Examiner's Use		
1		
2		
Total		

1 hour 30 minutes

This document consists of **9** printed pages and **3** blank pages.





BLANK PAGE

1	Notes fo	or use in Qualitative Analysis for this question are printed on page 12.	
	Solid H	is a mixture of two substances, element J and compound K .	
	Compou	und K is soluble in water whereas element J is not soluble in water.	
	You are	going to separate the mixture and identify the two substances.	
	(a) sep	parating the mixture	
	•	Place the solid H in a beaker and add 20 cm ³ of distilled water. Stir well for 30 seconds. Filter the mixture into a large test-tube. Keep the filtrate and residue for testing in (b) and (c) .	
	(i)	Draw and label the apparatus you have used to filter the mixture.	
	(ii)	Describe the appearance of the filtrate and residue.	[2]
	()		

filtrate

residue

[1]

(b) testing the liquid

- Place 1 cm depth of the liquid from (a) in another large test-tube.
- Slowly add sodium hydroxide solution until there is no further change.

(i)	Record your observations and any conclusion you can make about the soluble compound ${\bf K}.$
	observations
	conclusion
(ii)	On the answer lines below, plan which three tests you need to carry out to determine whether the liquid contains the carbonate, chloride or sulfate anion.
	You also need to plan the order in which you will carry out these tests.
	The following reagents are available:
	barium nitrate solution, dilute nitric acid, silver nitrate solution.
	For each test, state the observation which would confirm the presence of the anion.
	first test
	anion tested for
	observation for a positive result
	second test
	anion tested for
	observation for a positive result

	third test
	anion tested for
	observation for a positive result
(iii)	[3] Carry out your plan in (b)(ii) .
	Record the reagent, observation and conclusion for the test which identifies the anion.
	reagent
	observation
	anion present in filtrate[1]
(c) tes	ting the solid
•	Scrape the solid from the filter paper in (a) into a test-tube.
•	Add dilute hydrochloric acid until the test-tube is half-full.
•	Loosely hold a bung in the test-tube.
•	After 3 minutes take the bung away from the test-tube and test the gas produced with a lighted splint.
(i)	Record the test result and the colour of the liquid.
	test result
	colour of liquid
	[2]
(ii)	Name the gas produced in this test.
	gas[1]
(iii)	Use your answers to (c)(i) and (c)(ii) to deduce the type of element which is in the solid from (a) .
	type of element[1]
(iv)	Suggest one test which could be carried out on the solution produced in the test-tube to identify the element ${\bf J}$.
	You should not carry out this test.
	test[1]

BLANK PAGE

2 You are going to investigate the resistance and the power output of two lamps, **L** and **M**, connected in series and in parallel.

The circuit shown in Fig. 2.1 has been set up for you. The lamps are connected in series.

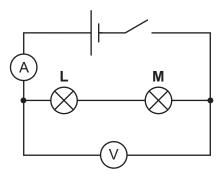


Fig. 2.1

- (a) Close the switch.
 - Measure the current *I* flowing through lamps **L** and **M**.
 - Measure the potential difference *V* across the lamps.

Record your readings in Table 2.1.

Open the switch.

Table 2.1

	I/A	V/V	resistance $R_{\rm S}$ / Ω	power P _S /W
lamps L and M in series				

(b)	State why it is important to open the switch after taking readings.
	[1]

(c) (i) Calculate the combined resistance R_S of lamps **L** and **M** when connected in series. Use the equation shown.

$$R = \frac{V}{T}$$

Record your answer in Table 2.1.

[1]

(ii) Calculate the combined power output $P_{\rm S}$ of lamps ${\bf L}$ and ${\bf M}$ when connected in series. Use the equation shown.

$$P = V \times I$$

Record your answer in Table 2.1.

[1]

[2]

(d) Rearrange the circuit and set it up as shown in Fig. 2.2.

Lamps L and M are now connected in parallel with the power supply.

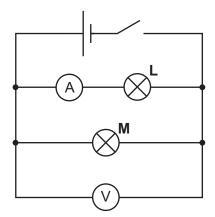


Fig. 2.2

- (i) Close the switch.
 - Measure the current I flowing through lamp L.
 - Measure the potential difference V across lamp L.

Record your readings in Table 2.2.

Open the switch.

[1]

Table 2.2

	I/A	V/V	resistance R	power P /W
lamp L in parallel				
lamp M in parallel				

- (ii) Disconnect the ammeter from the circuit shown in Fig. 2.2.
 - Reconnect the ammeter so that it is now in series with lamp M as shown in Fig 2.3.

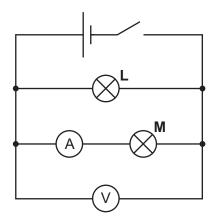


Fig. 2.3

- Close the switch.
- Measure the current I flowing through lamp \mathbf{M} .
- Measure the potential difference V across lamp M.

Record your readings in Table 2.2.

• Open the switch. [2]

(e) (i) Calculate the resistance of each lamp. Use the equation shown.

$$R = \frac{V}{I}$$

Record your answers in Table 2.2.

(ii) Calculate R_p , the **sum** of the resistances of lamps **L** and **M**.

$$R_{\mathsf{P}}$$
 = Ω [2]

(f) (i) Calculate the power output of each lamp. Use the equation shown.

$$P = V \times I$$

Record your answers in Table 2.2.

[1]

[1]

(ii) Calculate the total power output, $P_{\rm P}$, of lamps ${\bf L}$ and ${\bf M}$ in parallel.

(g)	A student says that the combined resistance $R_{\rm S}$ of the lamps in the series circuit should be equal to the sum of the resistances $R_{\rm P}$ in the parallel circuit.
	State whether your values of $R_{\rm S}$ and $R_{\rm P}$ from (c)(i) and (e)(ii) support the suggestion made by the student. Justify your statement by referring to the values you have calculated.
	[1]
(h)	The power output $P_{\rm S}$ of the lamps connected in series is less than the power output $P_{\rm P}$ of the lamps connected in parallel.
	Without referring to your results, state one observation you made while carrying out the experiment that supports the conclusion that $P_{\rm S}$ is less than $P_{\rm P}$.
	[1]

BLANK PAGE

NOTES FOR USE IN QUALITATIVE ANALYSIS

Tests for anions

anion	test	test result
carbonate (CO ₃ ²⁻)	add dilute acid	effervescence, carbon dioxide produced
chloride (C <i>l</i> ⁻) [in solution]	acidify with dilute nitric acid, then add aqueous silver nitrate	white ppt.
nitrate (NO ₃ ⁻) [in solution]	add aqueous sodium hydroxide, then aluminium foil; warm carefully	ammonia produced
sulfate (SO ₄ ²⁻) [in solution]	acidify with dilute nitric acid, then add aqueous barium nitrate	white ppt.

Tests for aqueous cations

cation	effect of aqueous sodium hydroxide	effect of aqueous ammonia
ammonium (NH ₄ ⁺)	ammonia produced on warming	_
copper(II) (Cu ²⁺)	light blue ppt., insoluble in excess	light blue ppt., soluble in excess, giving a dark blue solution
iron(II) (Fe ²⁺)	green ppt., insoluble in excess	green ppt., insoluble in excess
iron(III) (Fe ³⁺)	red-brown ppt., insoluble in excess	red-brown ppt., insoluble in excess
zinc (Zn ²⁺)	white ppt., soluble in excess, giving a colourless solution	white ppt., soluble in excess, giving a colourless solution

Tests for gases

gas	test and test result
ammonia (NH ₃)	turns damp, red litmus paper blue
carbon dioxide (CO ₂)	turns limewater milky
chlorine (Cl ₂)	bleaches damp litmus paper
hydrogen (H ₂)	'pops' with a lighted splint
oxygen (O ₂)	relights a glowing splint

Permission to reproduce items where third-party owned material protected by copyright is included has been sought and cleared where possible. Every reasonable effort has been made by the publisher (UCLES) to trace copyright holders, but if any items requiring clearance have unwittingly been included, the publisher will be pleased to make amends at the earliest possible opportunity.

To avoid the issue of disclosure of answer-related information to candidates, all copyright acknowledgements are reproduced online in the Cambridge International Examinations Copyright Acknowledgements Booklet. This is produced for each series of examinations and is freely available to download at www.cie.org.uk after the live examination series.

Cambridge International Examinations is part of the Cambridge Assessment Group. Cambridge Assessment is the brand name of University of Cambridge Local Examinations Syndicate (UCLES), which is itself a department of the University of Cambridge.