

UNIVERSITY OF CAMBRIDGE INTERNATIONAL EXAMINATIONS International General Certificate of Secondary Education

	CANDIDATE NAME		
	CENTRE NUMBER	CANDIDATE NUMBER	
*			
0 4	CHEMISTRY		0620/61
0444	Paper 6 Alterna	tive to Practical	May/June 2010
5 0			1 hour
3 9	Candidates ans	wer on the Question Paper.	
8	No Additional M	aterials are required.	

READ THESE INSTRUCTIONS FIRST

Write your Centre number, candidate number and name on all the work you hand in. Write in dark blue or black pen. You may use a pencil for any diagrams, graphs or rough working. Do not use staples, paper clips, highlighters, glue or correction fluid. DO **NOT** WRITE IN ANY BARCODES.

Answer **all** questions.

At the end of the examination, fasten all your work securely together.

The number of marks is given in brackets [] at the end of each question or part question.

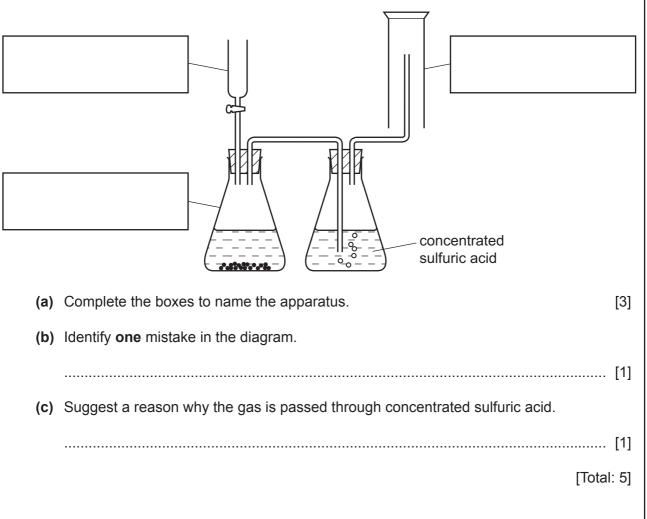
For Examiner's Use	
1	
2	
3	
4	
5	
6	
7	
Total	

This document consists of 14 printed pages and 2 blank pages.



1 The diagram shows the apparatus used to prepare a gas. The gas is more dense than air.





2 Three bottles of liquids have lost their labels.

The liquids are known to be:

aqueous sodium iodide,

hexene,

dilute nitric acid.

Outline chemical tests you could use to distinguish between the liquids in the three bottles.

liquid	test	result
aqueous sodium iodide		
hexene		
dilute nitric acid		

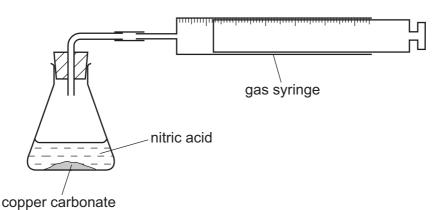
[6]

[Total: 6]

For

Examiner's Use

The temperature of the nitric acid was 20 °C.



The volume of carbon dioxide produced was measured every minute for six minutes.

(a) Use the gas syringe diagrams to complete the table of results.

time/minutes	gas syringe diagram	total volume of carbon dioxide produced/cm ³
0	0 10 20 30 40 50 60	
1	0 10 20 30 40 50 60	
2	annin ann an an an an ann ann ann ann an	
3	100 100 30 40 50 60 70 80 90 100	
4	ananananananananananananananananananan	
5		
6	απηπημημημημημημημημημημημημημημη 30 40 50 60 70 80 90 1φ0	

120 100-80 volume of carbon dioxide 60 produced/cm³ 40 20 0 2 0 3 4 5 6 1 time/minutes [4] (c) Which point appears to be inaccurate? Explain why. (d) Sketch on the grid, the graph you would expect if the experiment was repeated using nitric acid at a temperature of 60 °C. [2] [Total: 12]

5

For

Examiner's Use

- 6
- 4 A student investigated the reaction of aqueous sodium hydroxide with two different acids, acid **C** and acid **D**.

Two experiments were carried out.

Experiment 1

By using a measuring cylinder, 20 cm³ of aqueous sodium hydroxide was poured into a conical flask and the initial temperature of the solution was measured.

A burette was filled with acid **C** up to the 0.0 cm^3 mark.

 5 cm^3 of acid **C** was added to the sodium hydroxide in the flask. The temperature of the mixture was measured.

Further 5 cm^3 portions of acid **C** were added to the mixture in the flask, stirring with the thermometer until a total volume of 30 cm^3 of acid **C** had been added. The temperatures after each 5 cm^3 portion had been added were measured.

(a) Use the thermometer diagrams to record the temperatures in the table of results.

Table of results

7

volume of acid C added/cm ³	thermometer diagrams	temperature/°C
0	30 25 20	
5	40 35 30	
10	35 30	
15	40 	
20	35 	
25	35 30 25	
30	35 30 25	

[2]

Experiment 2

The burette was emptied and rinsed with water. Experiment 1 was repeated using acid **D**.

(b) Use the thermometer diagrams to record the temperatures in the table of results.

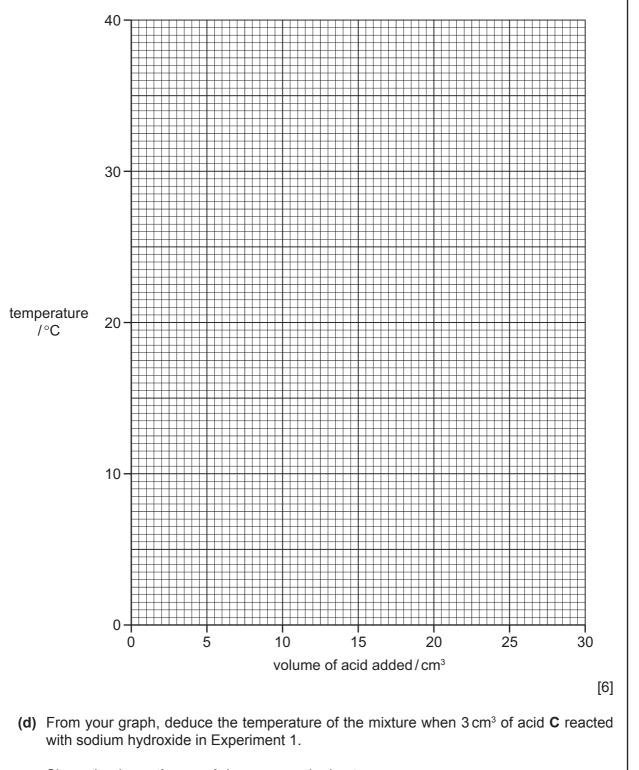
volume of acid D added/cm ³	thermometer diagrams	temperature/°C
0	30 25 20	
5	30 25 20	
10	30 25 20	
15	30 25 20	
20	30 25 20	
25	25 20	
30	30 -25 -20	

Table of results

[2]

(c) Plot the results for Experiments 1 and 2 on the grid and draw two smooth line graphs. Clearly label your graphs.

For Examiner's Use



Show clearly on the graph how you worked out your answer.

°C

[2]

(e)	(i)	Which experiment produced the larger temperature change?	For Examiner's Use
	(ii)	Suggest why the temperature change is greater in this experiment.	
(f)	Wh	y was the burette rinsed with water in Experiment 2?	
(g)		dict the temperature of the reaction mixture in Experiment 2 after 1 hour. Explain your wer.	
		[Total: 18]	

Complete the observations in the table.	
tests	observations
tests on solid E	
(a) Appearance of solid E.	white crystalline solid
(b) A little of solid E was heated in a test-tube.	colourless drops of liquid formed at the top of the tube

The tests on the solid and some of the observations are in the following table.

(c) A little of solid E was dissolved in distilled water.

The solution was divided into four test-tubes and the following tests were carried out.

Solid E was analysed. E was an aluminium salt.

5

- (i) To the first test-tube of solution, drops of aqueous sodium hydroxide were added.
 Excess sodium hydroxide was then added to the test-tube.
- (ii) Test (i) was repeated using aqueous ammonia solution instead of aqueous sodium hydroxide.
- (iii) To the third test-tube of solution, dilute hydrochloric acid was added, followed by barium chloride solution.
- (iv) To the fourth test-tube of solution, aqueous sodium hydroxide and aluminium powder were added.
 The mixture was heated.
 - effervescence pungent gas given off turned damp litmus paper blue

.....

.....[3]

.....

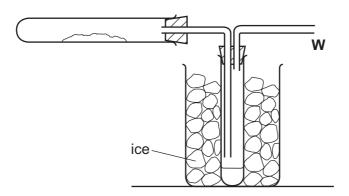
no reaction

(d)	What does test (b) tell you about solid E.
(e)	Identify the gas given off in test (c)(iv).
(0)	[1]
(f)	What conclusions can you draw about solid E?
	[Total: 9]

0620/61/M/J/10

6 Hydrated cobalt chloride crystals, $CoCl_2.6H_2O$, were heated in the apparatus shown below.

For Examiner's Use



(a)	Indicate on the diagram, using an arrow, where heat is applied.	[1]
(b)	The crystals change colour from to to	[1]
(c)	What is the purpose of the ice?	
		[1]
(d)	Why is the tube open at point \mathbf{W} ?	
		[1]
	[Tota	: 4]

7	Malachite is a naturally occurring form of copper carbonate. Outline how a sample of copper metal could be obtained from large lumps of malachite in the laboratory. Copper is one of the least reactive metals. Your answer should include any chemicals used and conditions.	For Examiner's Use
	[6]	
	[Total: 6]	

BLANK PAGE

Permission to reproduce items where third-party owned material protected by copyright is included has been sought and cleared where possible. Every reasonable effort has been made by the publisher (UCLES) to trace copyright holders, but if any items requiring clearance have unwittingly been included the publisher will be pleased to make amends at the earliest possible opportunity.

University of Cambridge International Examinations is part of the Cambridge Assessment Group. Cambridge Assessment is the brand name of University of Cambridge Local Examinations Syndicate (UCLES), which is itself a department of the University of Cambridge.

BLANK PAGE

16