


## **Cambridge International Examinations**

Cambridge Ordinary Level

CANDIDATE NAME					
CENTRE NUMBER			CANDIDATE NUMBER		



#### **COMMERCIAL STUDIES**

7101/22

Paper 2 Arithmetic

October/November 2015

2 hours

Candidates answer on the Question Paper.

Additional Materials: Electronic calculator

#### **READ THESE INSTRUCTIONS FIRST**

Write your Centre number, candidate number and name in the spaces provided above.

Write in dark blue or black pen.

You may use an HB pencil for any diagrams, graphs or rough working.

Do not use staples, paper clips, glue or correction fluid.

DO **NOT** WRITE IN ANY BARCODES.

Answer all questions in Section A and any two questions from Section B.

All working must be clearly shown in the space provided and should be done on the same sheet as the rest of the answer.

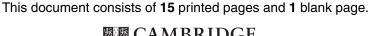
The businesses described in this Question Paper are entirely fictitious.

You may use a calculator in this examination.

N.B. £1 = 100p.

At the end of the examination, fasten all your work securely together.

The number of marks is given in brackets [ ] at the end of each question or part question.



# Section A (76 marks)

Answer all questions in this section.

•	(a) Fu	di biackets into these calculations so that the answer is correct.	
	(i)	20 - 5 - 4 = 19	[1]
	(ii)	$6 + 3 \times 2 + 7 = 33$	[1]
	<b>(b)</b> Ca	alculate	
	(i)	1% ÷ 4.125 giving your answer to 3 significant figures	
		Answer (b)(i)	[2]
	(ii)	171/4% of £800	
		Answer (b)(ii) £	[2]
	(iii)	1/7 of \$48 giving your answer to the nearest cent.	
		Answer (b)(iii) \$	[2]
2	<b>(a)</b> Wr	rite 240% as a fraction in its lowest terms.	
		Anguar (a)	[0]
	(b) Ein	Answer (a)	ر کا
	( <b>D)</b> FIII	nd the percentage increase when a price rises from \$8 to \$8.60.	
		Answer (b)	% [3]
		7 11 0 W O 1 (D)	, , , , [0]

	(c)	£80 000 was invested for 4 years in an account paying simple interest. At the end of 4 years the amount in the account had risen to £88 000.
		What was the interest rate?
		<i>Answer (c)</i> % [4]
3	(a)	A UK car dealer imports cars from Germany. He has to pay for the cars in euros. He imports 3 cars for a total cost of $60000$ euros. The exchange rate is 1 euro = £0.82.
		What is the total cost of the 3 cars in pounds?
		Answer (a) £[2]
	(b)	In order to buy more cars, the dealer exchanges £60500 for euros when the exchange rate is 1 euro = £0.805.
		He is charged a commission of 1.25% which is subtracted from the euros.
		How many euros will he receive? Give your answer to the nearest euro.
		Answer (b) euros [4]

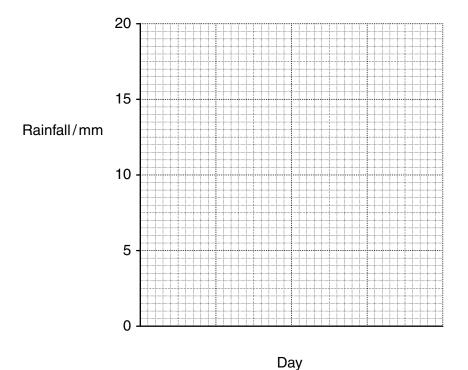
4 A plant nursery owner regularly records the amount of rainfall in millimetres (mm) and the hours of sunshine. The results during one week are shown in the table below.

	Monday	Tuesday	Wednesday	Thursday	Friday	Saturday	Sunday
Rainfall (mm)	3	8	0	14	7	13	5
Sunshine (hours)	8	6	9½	11/4	71/4	0	71/4

(a) What is the mode of the hours of sunshine?

[1	1]
	[1

**(b)** On the grid below, draw a bar chart to show the rainfall during the week.



[5]

5		avings account offers a compound interest rate of 3.5% for the first year and 2.8% in the owing years.
		at will be the amount in the account after 4 years if \$60 000 is invested? e your answer to the nearest \$.
	GIV.	e your answer to the hearest ψ.
		Answer \$[5]
6	(a)	An investor has 6500 shares in a company. The company declares a pre-tax dividend of 12p per share. 20% tax is deducted before payment.
		How much dividend does the investor receive?
		Answer (a) £[3]
	(b)	The investor bought some more shares in the company at 97p each. The total cost of the transaction was £7934.60. This includes paying a stockbroker a commission of $2\frac{1}{4}$ % of the total cost of the shares.
		How many shares did the investor buy?
		Answer (b)[4]

7 An insurance company offers buildings insurance. The annual premium is calculated at a rate of 0.32% of the value of the building.

Contents insurance rates are shown in the table below.

Value of contents (£)	Up to 10 000	10 001 to 20 000	20 001 to 30 000	30 001 to 40 000	40 001 to 50 000	50 001 to 60 000
Total annual premium (£)	80	150	220	290	360	440

If both buildings insurance and contents insurance are bought there will be a 5% discount on the total premium paid.

Calculate the total annual premium if insurance is purchased for a building valued at £350000 and for contents valued at £40000.

8 A company produces items which weigh 45 kilograms each when packed ready for shipping.

550 of these items would completely fill a standard container, but for safety reasons the maximum load the container can carry is 21.8 tonnes.

(a) How many items can be carried in a container at its maximum safety load?

Answer (a)	)[	31

(5)	safety	percentage of load?	the space	e in the c	ontainer	would be	tilled with	n these ite	ms at max	kim
					Answe	r (b)				. %
Δς	mall cor	mpany has 6 e	mnlovees	s who wo	rk 35 hou	rs ner wee	ak The ei	mnlovees	work extra	h <sub>c</sub>
	ertime)	if needed. The				-				
		Employee	Α	В	С	D	Е	F		
		Hours worked	38½	35	41	39½	37	37		
(a)	Calcul	ate the mean i	number o	f hours w	orked pe	r employe	e.			
(a)	Calcul	ate the mean ı	number o	f hours w	orked pe	r employe	e.			
(a)	Calcul	ate the mean ı	number o	f hours w	·				ho	ur
		ate the mean i			Answe	r (a)				ur
	The ba		s £8.80 pe	er hour. C	<i>Answe</i> evertime is	<i>r (a)</i> s s paid at 1				ur
	The ba	asic pay rate is	s £8.80 pe	er hour. C	<i>Answe</i> evertime is	<i>r (a)</i> s s paid at 1				ur
	The ba	asic pay rate is	s £8.80 pe	er hour. C	Answe	<i>r (a)</i> s paid at 1	1/4 times		rate.	
	The ba	asic pay rate is nuch does emp ompany sales I salary of £21	s £8.80 pe ployee A e	er hour. C earn for th	Answer (ned £242	r (a)s paid at 1 's work?  (b) £	½ times	the basic	rate.	b
(b)	The bath	asic pay rate is nuch does emp ompany sales I salary of £21	s £8.80 pe ployee A e represent 500, plus	er hour. C earn for the tative ear s commis	Answer ( Answer ( aned £242 aned sion on si	r (a)s paid at 1 's work?  (b) £	½ times	the basic	rate.	b
(b)	The bath	asic pay rate is nuch does emp ompany sales I salary of £21 ar.	s £8.80 pe ployee A e represent 500, plus	er hour. C earn for the tative ear s commis	Answer ( Answer ( aned £242 aned sion on si	r (a)s paid at 1 's work?  (b) £	½ times	the basic	rate.	b

10	(a)	A wholesaler offers a retailer 26% trade discount and then a cash discount of 5%, 7 days or $2\frac{1}{2}$ %, 30 days.
		How much will the retailer pay for goods with a list price of \$840 if he pays after 21 days?
		Answer (a) \$[3]
	(b)	The retailer sells these goods for \$740.
		Calculate his percentage profit, giving your answer to 2 decimal places.
		Answer (b) % [5]
11	(a)	A company imports sugar from Guatemala, Peru and Jamaica in the ratio 2:4:7 respectively. 8050 tonnes of sugar were imported from Jamaica.
		How many tonnes of sugar were imported from Peru?
		Answer (a) tonnes [3]
	(b)	How many tonnes of sugar did the company import in total?
		Answer (b) tonnes [3]

# **BLANK PAGE**

Please turn over for Question 12.

### Section B (24 marks)

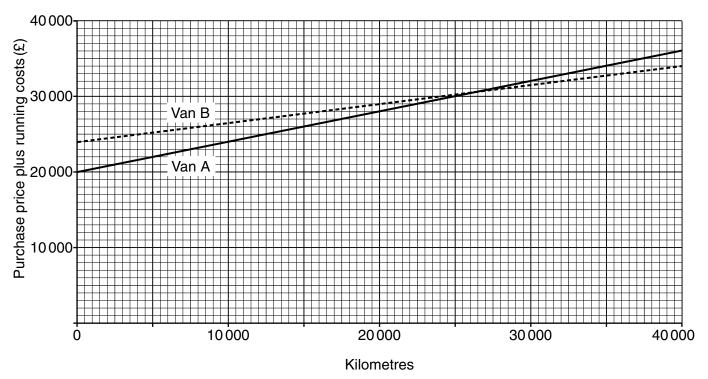
Answer any **two** questions from this section.

12 The owner of a delivery company is intending to purchase a new delivery van. She has to choose between two vans, Van A and Van B.

The graph below shows the purchase price and the running costs of each van. Van A has a purchase price of £20 000 and a running cost of 40 pence per kilometre (km).

The graph shows that Van B has a higher purchase price than Van A but a lower running cost.

## Purchase Prices and Running Costs of Van A and Van B



(a) Use	tne ar	abn to	answer	tne	tollowing	questions
---------	--------	--------	--------	-----	-----------	-----------

(i) What is the purchase price of Van B?

*Answer (a)(i)* £ ......[1]

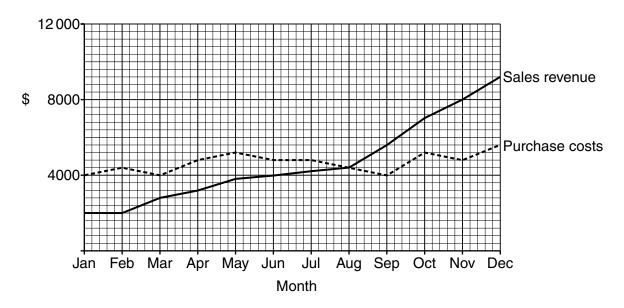
(ii) Calculate the running cost of Van B in pence per km.

*Answer (a)(ii)* ...... pence per km [3]

(b) (	i)	One of the delivery drivers had to take a load from the company depot to a customer's factory, a distance of 380 km away. His average speed for the journey was 80 km per hour.
		How many hours and minutes did the journey take?
		Answer (b)(i)[2]
(i	i)	If the delivery driver left the depot at 07:35, at what time did he reach the customer's factory?
		Answer (b)(ii)[2]
(ii	i)	The delivery driver left the customer's factory at 14:45 to make another delivery to a factory 265 km away. He arrived at 19:10.
		What was his average speed for this journey? Answer in km per hour.
		Answer (b)(iii) km per hour [4]

13 The graph shows the value of a retailer's purchases and sales over one year.

### A Retailer's Purchase Costs and Sales Revenue



(a) The sales revenue in November was \$8000. What was the profit in November?

Angwar (a	1 4	\ )	ſΩ
miiowei (a	, Ψ	,	ıv

(b) Calculate the percentage increase in sales revenue between September and November.Give your answer to 1 decimal place.

Answer (b) ...... % [4]

(c)				rent for his premises was \$1250 This year the RPI is 172.
	Calculate the rent this y	/ear.		
			Answer (c) \$	[2]
(d)	The table below shows	the retailer's op	ening times.	
		Monday	9 a.m. to 5 p.m.	
		Tuesday	9 a.m. to 5 p.m.	
		Wednesday	9 a.m. to 1 p.m.	
		Thursday	8:30 a.m. to 4 p.m.	
		Friday	8:45 a.m. to 6 p.m.	
		Saturday	9 a.m. to 5:30 p.m.	
		Sunday	Closed	
	For how many hours in	total in the ratei	llar anan asah wask?	,
	For how many hours in	total is the retai	ner open each week?	
			Answer (d)	hours [3]

**14** Fig. 1 shows information about the imports and exports of Country X.

	Visible	Invisible
Exports	\$26 billion	\$28 billion
Imports	\$30 billion	\$28 billion

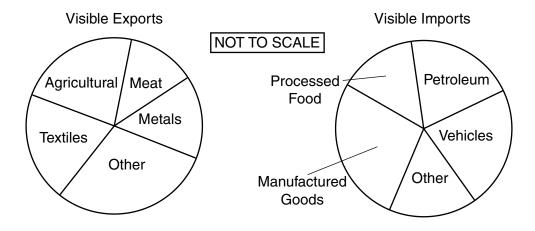


Fig. 1

Use Fig. 1 to help you answer the following questions.

(a) Calculate the balance of trade.

**(b)** The sector angle in the visible exports pie chart in Fig. 1 for 'Metals' is 46°.

Calculate the value of metal exports. Give your answer in \$billion correct to 2 significant figures.

- (c) In the visible imports pie chart in Fig. 1, the value of 'Vehicles' is 22% of the total.
  - (i) Calculate the pie chart sector angle for 'Vehicles' imports.

		Calculate the					
			value of the imp	oorted non-cor	nmercial vehicles		
				Answer (c)	(ii) \$		billion [3]
15	Ann. Be	eth and Colin	are shareholder	s in a private	limited company	that thev set up	10 vears
	ago. Ea	ch shareholder		dend in propor	tion to the number		
	Anr Bet Col	h 840 share	s				
			ofit was \$24500. to retain 20% of		ounted to \$3500.		
	(a) Cal	culate Beth's c	lividend.				
				Answer (	(a) \$		[6]

	Calculate the	net p	profit for 2	013.					
					Answe	r (h) \$			
;)	The number of below.	of pr	oducts so	old in eac					
	Yea	ar 1	Year 2	Year 3	Year 4	Year 5	Year 6	Year 7	
	100		660	580	450	640	530	530	
		00	000						
				of produc	cts sold?				

Permission to reproduce items where third-party owned material protected by copyright is included has been sought and cleared where possible. Every reasonable effort has been made by the publisher (UCLES) to trace copyright holders, but if any items requiring clearance have unwittingly been included, the publisher will be pleased to make amends at the earliest possible opportunity.

To avoid the issue of disclosure of answer-related information to candidates, all copyright acknowledgements are reproduced online in the Cambridge International Examinations Copyright Acknowledgements Booklet. This is produced for each series of examinations and is freely available to download at www.cie.org.uk after the live examination series.

Cambridge International Examinations is part of the Cambridge Assessment Group. Cambridge Assessment is the brand name of University of Cambridge Local Examinations Syndicate (UCLES), which is itself a department of the University of Cambridge.