

UNIVERSITY OF CAMBRIDGE INTERNATIONAL EXAMINATIONS General Certificate of Education Advanced Subsidiary Level and Advanced Level

	CANDIDATE NAME			
	CENTRE NUMBER			CANDIDATE NUMBER
*				
~	CHEMISTRY			9701/42
3 8	Paper 4 Structured Questions			October/November 2012
5 7				2 hours
5 0	Candidates ans	ver on the Ques	tion Paper.	
1 2 *	Additional Mate	als: Data B	ooklet	

READ THESE INSTRUCTIONS FIRST

Write your Centre number, candidate number and name on all the work you hand in. Write in dark blue or black pen. You may use a soft pencil for any diagrams, graphs or rough working. Do not use staples, paper clips, highlighters, glue or correction fluid. DO **NOT** WRITE IN ANY BARCODES.

Section A

Answer **all** questions.

Section B Answer all questions.

You may lose marks if you do not show your working or if you do not use appropriate units. A Data Booklet is provided.

At the end of the examination, fasten all your work securely together. The number of marks is given in brackets [] at the end of each question or part question.

For Examiner's Use			
1			
2			
3			
4			
5			
6			
7			
8			
Total			

This document consists of 17 printed pages and 3 blank pages.



Section A

2

Answer **all** the questions in the spaces provided.

1 (a) Write down what you would see, and write equations for the reactions that occur, when silicon(IV) chloride and phosphorus(V) chloride are separately mixed with water.

silicon(IV) chloride phosphorus(V) chloride [4]

(b) Iron(III) chloride, $FeCl_3$, is used to dissolve unwanted copper from printed circuit boards (PCBs) by the following reaction.

 $2FeCl_3(aq) + Cu(s) \rightarrow 2FeCl_2(aq) + CuCl_2(aq)$

A solution in which [Fe³⁺(aq)] was originally equal to 1.50 mol dm⁻³ was re-used several times to dissolve copper from the PCBs, and was then titrated as follows.

A 2.50 cm 3 sample of the partially-used-up solution was acidified and titrated with 0.0200 mol dm $^{-3}$ KMnO $_4.$

This oxidised any $FeCl_2$ in the solution back to $FeCl_3$.

It was found that 15.0 cm³ of KMnO₄(aq) was required to reach the end point.

(i) Construct an ionic equation for the reaction between Fe^{2+} and MnO_4^{-} in acid solution.

.....

- (ii) State here the Fe^{2+} : MnO₄⁻ ratio from your equation in (i).
- (iii) Calculate the number of moles of MnO_4^- used in the titration.
- (iv) Calculate the number of moles of Fe^{2+} in 2.50 cm³ of the partially-used-up solution.

(v) Calculate the $[Fe^{2+}]$ in the partially-used-up solution.

(vi) Calculate the mass of copper that could still be dissolved by 100 cm³ of the partially-used-up solution.

mass of copper = g [6] For

Examiner's Use

(c) When SiCl₄ vapour is passed over Si at red heat, Si₂Cl₆ is formed. Si₂Cl₆ contains a Si-Si bond.
The resetion of Si Cl and Cl re forme SiCl

The reaction of Si_2Cl_6 and Cl_2 re-forms $SiCl_4$.

$$Si_2Cl_6(g) + Cl_2(g) \rightarrow 2SiCl_4(g)$$

Use bond energy data from the *Data Booklet* to calculate ΔH° for this reaction.

 $\Delta H^{\circ} = \dots kJ \operatorname{mol}^{-1} [2]$

(d) Calcium forms three calcium silicides, Ca₂Si, CaSi and CaSi₂. The first of these reacts with water as follows.

$$\dots\dots Ca_2Si + \dots\dots H_2O \rightarrow \dots\dots Ca(OH)_2 + \dots\dots SiO_2 + \dots H_2$$

- (i) Balance this equation. You may find the use of oxidation numbers helpful.

[Total: 14]

2 (a) The diagram below shows an incomplete experimental set-up needed to measure the Examiner's E_{cell} of a cell composed of the standard Cu²⁺/Cu electrode and an Ag⁺/Ag electrode. Use electrode B copper electrode saturated solution solution A of AgCl solid AgC1 (i) State the chemical composition of solution A, electrode B. (ii) Complete the diagram to show the whole experimental set-up. [4] (b) The above cell is not under standard conditions, because the [Ag⁺] in a saturated solution of AgCl is much less than 1.0 mol dm⁻³. The $E_{\text{electrode}}$ is related to [Ag⁺] by the following equation. $E_{\text{electrode}} = E_{\text{electrode}}^{\circ} + 0.06 \log[\text{Ag}^+]$ equation 1 (i) Use the Data Booklet to calculate the E_{cell}^{\bullet} if the cell was operating under standard conditions. E_{cell}^{Θ} =V In the above experiment, the E_{cell} was measured at +0.17V. (ii) Calculate the value of $E_{\text{electrode}}$ for the Ag⁺/Ag electrode in this experiment. (iii) Use equation 1 to calculate [Ag⁺] in the saturated solution. $[Ag^+] = \dots mol dm^{-3}$

For

[3]

(c)	(i)	Write an expression for K_{sp} of silver sulfate, Ag ₂ SO ₄ , including units.	For Examiner's
		K _{sp} = units	Use
		ng a similar experimental set-up to that illustrated opposite, it is found that [Ag ⁺] in a urated solution of Ag ₂ SO ₄ is 1.6×10^{-2} mol dm ⁻³ .	
	(ii)	Calculate the value of K_{sp} of silver sulfate.	
		κ _{sp} =[3]	
(d)		scribe how the colours of the silver halides, and their relative solubilities in $NH_3(aq)$, be used to distinguish between solutions of the halide ions Cl^- , Br^- and I^- .	
		[4]	
(e)	Des	scribe and explain the trend in the solubilities of the sulfates of the elements in Group II.	
		[4]	
		[Total: 18]	

6

For

i) Cat	alysts can be described as homogeneous or heterogeneous.	Exam Us			
(i)	What is meant by the terms homogeneous and heterogeneous?				
(ii)	By using iron and its compounds as examples, outline the different modes of action of homogeneous and heterogeneous catalysis. Choose one example of each type, and for each example you should				
	 state what the catalyst is, and whether it is acting as a homogeneous or a heterogeneous catalyst, write a balanced equation for the reaction, outline how the catalyst you have chosen works to decrease the activation energy. 				

3

(b) The reaction between SO₂, NO₂ and O₂ occurs in two steps.

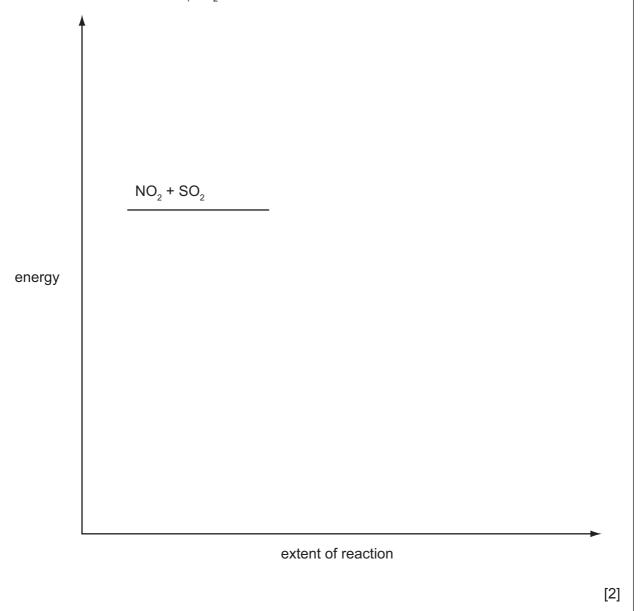
For Examiner's Use

NO₂ + SO₂ → NO + SO₃
$$\Delta H_1^{e} = -88 \text{ kJ mol}^{-1}$$

NO + $\frac{1}{2}O_2$ → NO₂ $\Delta H_2^{e} = -57 \text{ kJ mol}^{-1}$

The activation energy of the first reaction, E_{a_1} , is higher than that of the second reaction, E_{a_2} .

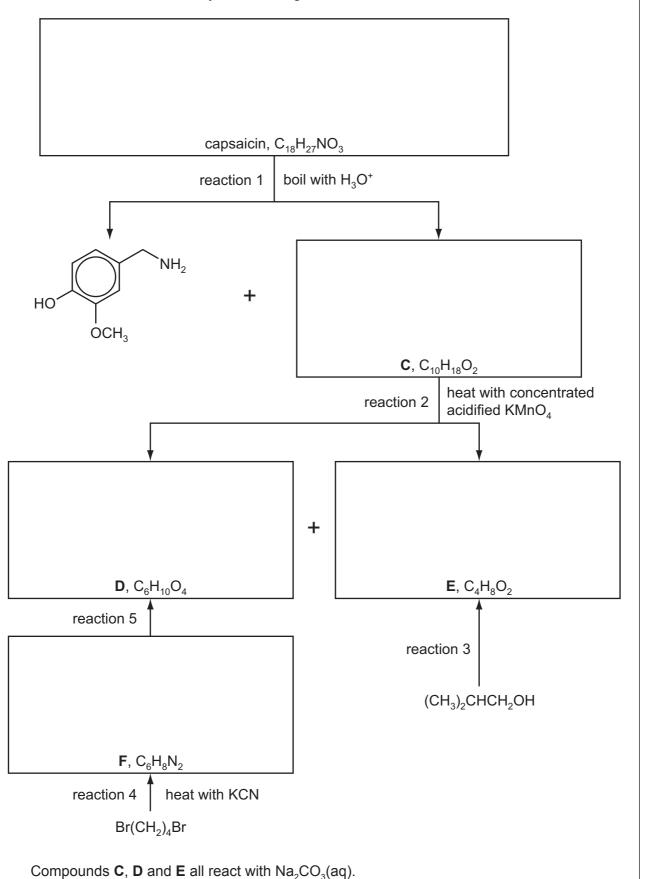
Use the axes below to construct a fully-labelled reaction pathway diagram for this reaction, labelling E_{a_1} , E_{a_2} , ΔH_1^{e} and ΔH_2^{e} .



[Total: 10]

4 The compound responsible for the hot taste of chilli peppers is capsaicin. Its molecular structure can be deduced by the following reaction scheme.

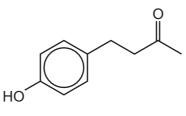
For Examiner's Use



Answer the following questions.				
(a)	Suggest reagents and conditions for reaction 3.			
(b)	What type of reaction is reaction 4?			
(c)	Suggest reagents and conditions for reaction 5.			
(d)	Name the functional group in ${f C}$ that has reacted with hot concentrated acidified KMnO ₄ .			
	[1]			
(e)	Suggest the name of the functional group in capsaicin that has reacted in reaction 1.			
(f)	Work out structures for compounds $C-F$ and capsaicin, and draw their structural formulae in the boxes opposite. [5]			
	[Total: 10]			

For Examiner's Use 5 Compound **G** is a naturally occurring aromatic compound that is present in raspberries.

For Examiner's Use



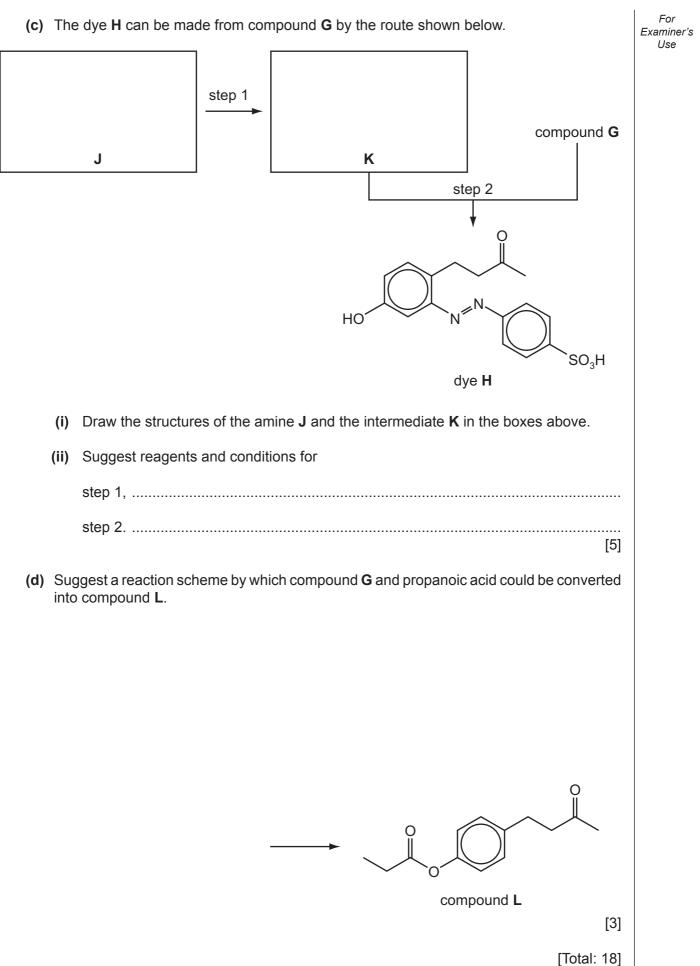
compound ${\boldsymbol{\mathsf{G}}}$

(a) Identify the functional groups present in compound G.

(b) Complete the following table with information about the reactions of the three stated reagents with compound **G**.

reagent	observation	structure of organic product	type of reaction
sodium metal			
aqueous bromine			
aqueous alkaline iodine			

[8]



[3]

Section B

Answer **all** the questions in the spaces provided.

- 6 Proteins are complex molecules made up from long chains that are folded to give a three-dimensional structure.
 - (a) Study the table which describes aspects of bonding in proteins. For each description of a bonding type, indicate whether it contributes to the primary, secondary or tertiary structure of a protein.

bonding type	structure involved
disulfide bonds between parts of the chain	
hydrogen bonds in a β -pleated sheet	
ionic bonds between parts of the chain	
peptide links between amino acids	

(b) Explain, with the use of diagrams as appropriate, the difference between competitive and non-competitive inhibition of enzymes.

 	 [4]

(c) The diagram shows one strand of DNA. Draw a matching strand showing clearly, with Examiner's labels, the bonds holding the two strands together. Name the bases in your strand, indicating clearly which base bonds to each base in the strand shown.

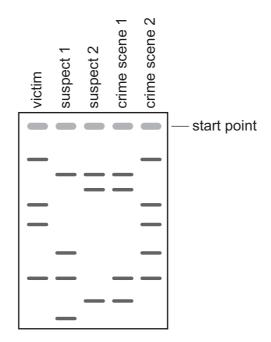
sugar sugar phosphate phosphate phosphate G names of bases [3] [Total: 10] For

Use

- 14
- 7 DNA fingerprinting has become an important analytical technique, largely due to its use in 'screening' crime suspects. It also has a range of applications in modern analysis including determining family links, medicine and archaeology.
 - (a) (i) DNA fingerprinting uses an analytical technique you have studied. What is the name of that technique?
 -
 - (ii) In order to carry out DNA fingerprinting, the DNA must first be broken down into shorter lengths of polynucleotides. How is this accomplished?
 - (iii) What part of the DNA fragments enables them to move in an electric field?

.....

- [3]
- (b) The DNA fingerprints shown were obtained from a crime scene. DNA samples were recovered from two rooms in the house where the crime took place. The victim's DNA and that of two possible suspects were included in the analysis.



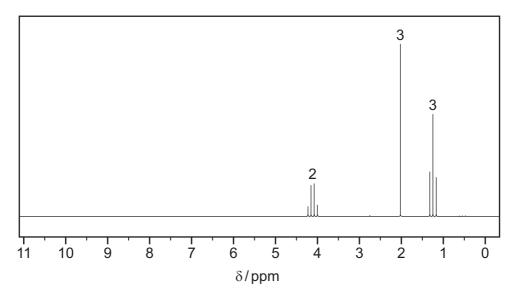
- (i) Indicate with an **X** on the diagram, which lines from suspect 1 and from suspect 2 **cannot** distinguish which of them was present in the house.
- (ii) Based on this evidence one suspect was arrested. Which suspect would you expect this to be? Explain your reasoning.

[2]

- For Examiner's Use
- (c) A sample of a liquid, **P**, was found at the scene of the crime and was analysed using mass spectrometry and NMR spectroscopy.

The mass spectrum has M and M+1 peaks in the ratio of 5.1:0.22 with the M peak at m/e = 88.

The NMR spectrum is shown

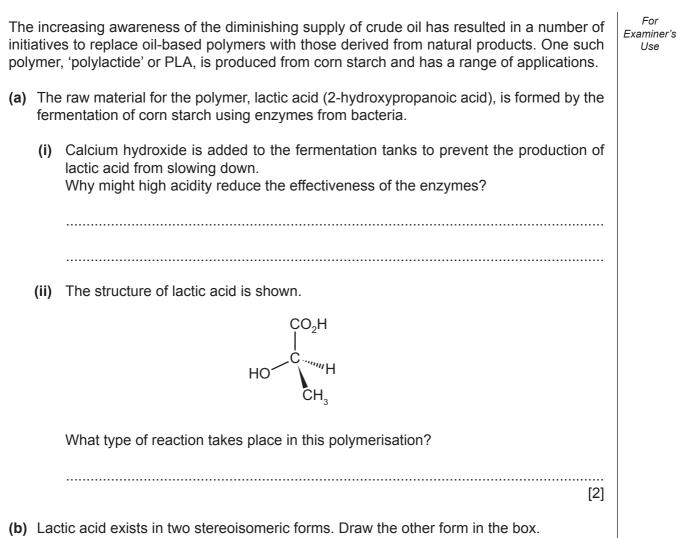


Use the data to suggest a structure for P, explaining your answer.

structure of P

[5]

[Total: 10]



16

8

[1]

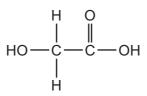
For

Use

- (c) One of the reasons PLA has attracted so much attention is that it is biodegradeable. This does, however, restrict some potential uses. The simple polymer has a melting point of around 175°C, but softens between 60-80°C. However, its thermoplastic properties enable it to have a range of uses in fibres and in food packaging.
 - (i) Explain why PLA would **not** be a suitable packaging material for foods pickled in vinegar.

(ii) PLA containers are not used for hot drinks. Suggest why.

(d) Lactic acid can also be co-polymerised with glycolic acid.





(i) Draw a section of the co-polymer showing one repeat unit.

(ii) Suggest what type(s) of bonding will occur between chains of this co-polymer, indicating the groups involved.
 (iii) Suggest one property in which the co-polymer differs from PLA.
 [5]

[2]

BLANK PAGE

BLANK PAGE

Permission to reproduce items where third-party owned material protected by copyright is included has been sought and cleared where possible. Every reasonable effort has been made by the publisher (UCLES) to trace copyright holders, but if any items requiring clearance have unwittingly been included the publisher will be pleased to make amends at the earliest possible opportunity.

University of Cambridge International Examinations is part of the Cambridge Assessment Group. Cambridge Assessment is the brand name of University of Cambridge Local Examinations Syndicate (UCLES), which is itself a department of the University of Cambridge.

BLANK PAGE