Cambridge International AS & A Level	Cambridge International Examinations Cambridge International Advanced Subsidiary and Advanced Level

Paper 3 Advan	ced Practical Skills 2	October/November 20	15
PHYSICS		9702/	36
CENTRE NUMBER		CANDIDATE NUMBER	
CANDIDATE NAME			

Candidates answer on the Question Paper.

Additional Materials: As listed in the Confidential Instructions.

## READ THESE INSTRUCTIONS FIRST

Write your Centre number, candidate number and name on all the work you hand in. Write in dark blue or black pen.

You may use an HB pencil for any diagrams or graphs. Do not use staples, paper clips, glue or correction fluid. DO **NOT** WRITE IN ANY BARCODES.

Answer both questions.

You will be allowed to work with the apparatus for a maximum of one hour for each question. You are expected to record all your observations as soon as these observations are made, and to plan the presentation of the records so that it is not necessary to make a fair copy of them. You are reminded of the need for good English and clear presentation in your answers.

Electronic calculators may be used.

You may lose marks if you do not show your working or if you do not use appropriate units.

Additional answer paper and graph paper should be used only if it becomes necessary to do so.

At the end of the examination, fasten all your work securely together. The number of marks is given in brackets [] at the end of each question or part question.

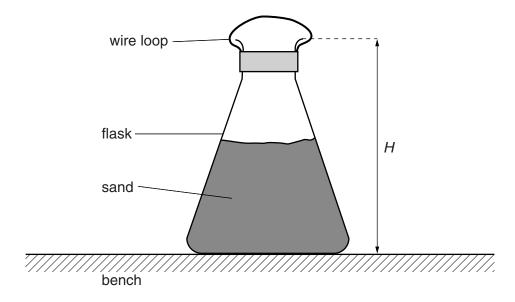
For Examiner's Use		
1		
2		
Total		

This document consists of **12** printed pages.

2 hours

## You may not need to use all of the materials provided.

- 1 In this experiment, you will investigate the upthrust on an object partly immersed in water.
  - (a) Measure and record the height *H* of the flask, as shown in Fig. 1.1.





*H* = ..... cm [1]

(b) Assemble the apparatus as shown in Fig. 1.2, with the bottom of the flask approximately 4 cm below the water surface.

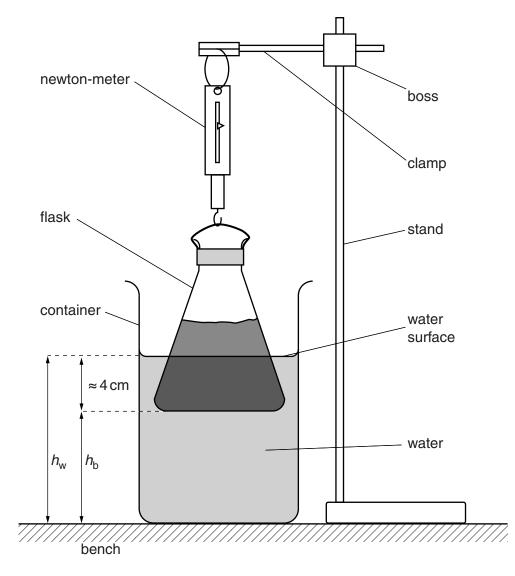


Fig. 1.2

(c) (i) Measure and record the height  $h_w$  of the water surface above the bench, as shown in Fig. 1.2.

*h*<sub>w</sub> = ..... cm

(ii) Measure and record the height  $h_{\rm b}$  of the bottom of the flask above the bench, as shown in Fig. 1.2.

F = ..... N [1]

- (iii) Record the newton-meter reading F.
- (iv) Calculate *x*, using  $x = h_w h_b$ .

(d) Adjust the height of the boss and repeat (c) until you have six sets of values of  $h_{\rm w}$ ,  $h_{\rm b}$  and *F*.


For all values of  $h_{\rm b}$ , the water surface should be in contact with the **sloping** sides of the flask.

Include values of *x* and  $(H - x)^3$  in your table.

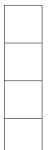
			[9]
(e)	(i)	Plot a graph of F on the y-axis against $(H - x)^3$ on the x-axis.	[3]
	(ii)	Draw the straight line of best fit.	[1]

(iii) Determine the gradient and *y*-intercept of this line.

gradient =	
y-intercept =[2]	



5



(f) The quantities F, H and x are related by the equation

$$F = a(H - x)^3 + b$$

where *a* and *b* are constants.

Using your answers in **(e)(iii)**, determine the values of *a* and *b*. Give appropriate units.



## You may not need to use all of the materials provided.

- 2 In this experiment, you will investigate the motion of a flywheel rolling down a ramp.
  - (a) You are provided with a small flywheel, as shown in Fig. 2.1.

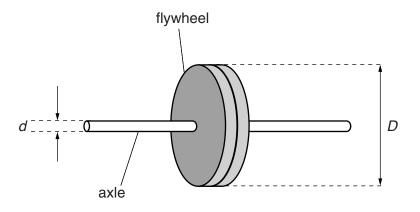


Fig. 2.1

(i) Measure and record the diameter *d* of the axle.

*d* = ..... cm [1]

(ii) Measure and record the diameter *D* of the flywheel.

(b) You have also been provided with a track. Set up the track with one end raised above the bench, as shown in Fig. 2.2.

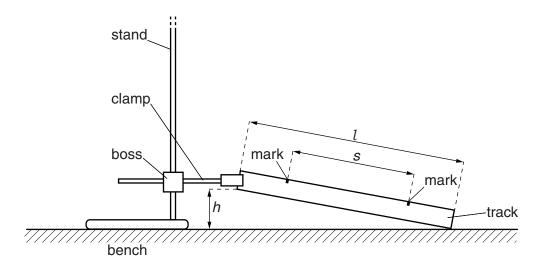


Fig. 2.2

The height *h* should be approximately 8 cm.

(i) Measure and record the length *l* of the track.

*l* = .....

(ii) Measure and record the height *h* above the bench of the raised end of the track.

*h* = .....

(iii) Measure and record the distance *s* between the two marks on the track.

*s* = .....[1]

(c) (i) Place the axle of the flywheel on the track at the upper mark as shown in Fig. 2.3. Release the flywheel and watch it roll down to the lower mark (the top of the flywheel may need a gentle push to start it rolling).

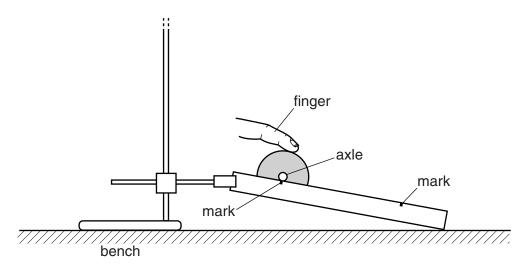


Fig. 2.3

(ii) Replace the axle of the flywheel on the track at the upper mark. Take measurements to find the time *t* taken for the flywheel to roll from the upper mark to the lower mark.

<i>t</i> =	[2]

(iii) Estimate the percentage uncertainty in your value of t.

percentage uncertainty = .....[1]

(iv) Theory suggests that an approximate value for the acceleration of free fall g is given by

$$g = \frac{slD^2}{hd^2t^2}.$$

Calculate a value for g. Give an appropriate unit.

*g* = .....[1]

(d) (i) Push the two plastic tubes onto the axle to increase the diameter of the axle, as shown in Fig. 2.4.

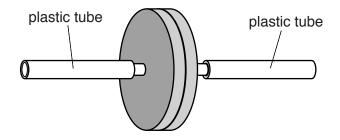


Fig. 2.4

(ii) Repeat (a)(i) and (c)(ii).



(e) It is suggested that the relationship between t and d is

$$t = \frac{k}{d}$$

where *k* is a constant.

(i) Using your data, calculate two values of *k*.

	first value of $k =$	
	second value of <i>k</i> =[1]	
(ii)	Justify the number of significant figures you have given for your values of <i>k</i> .	
	[1]	
(iii)	Explain whether your results in <b>(e)(i)</b> support the suggested relationship.	

.....[1]

- - (ii) Describe four improvements that could be made to this experiment. You may suggest the use of other apparatus or different procedures.

1	 	 	
3	 	 	
4	 	 	
			[4]

Permission to reproduce items where third-party owned material protected by copyright is included has been sought and cleared where possible. Every reasonable effort has been made by the publisher (UCLES) to trace copyright holders, but if any items requiring clearance have unwittingly been included, the publisher will be pleased to make amends at the earliest possible opportunity.

To avoid the issue of disclosure of answer-related information to candidates, all copyright acknowledgements are reproduced online in the Cambridge International Examinations Copyright Acknowledgements Booklet. This is produced for each series of examinations and is freely available to download at www.cie.org.uk after the live examination series.

Cambridge International Examinations is part of the Cambridge Assessment Group. Cambridge Assessment is the brand name of University of Cambridge Local Examinations Syndicate (UCLES), which is itself a department of the University of Cambridge.