

Cambridge International Examinations

Cambridge International Advanced Subsidiary and Advanced Level

AS & A Level			
CANDIDATE NAME			
CENTRE NUMBER		CANDIDATE NUMBER	
PHYSICS			9702/36
Paper 3 Advance	ced Practical Skills 2	Oc	tober/November 2018
			2 hours
Candidates answ Additional Mater	wer on the Question Paper. rials: As listed in the Con	fidential Instructions.	

READ THESE INSTRUCTIONS FIRST

Write your Centre number, candidate number and name on all the work you hand in.

Write in dark blue or black pen.

You may use an HB pencil for any diagrams or graphs.

Do not use staples, paper clips, glue or correction fluid.

DO NOT WRITE IN ANY BARCODES.

Answer both questions.

You will be allowed to work with the apparatus for a maximum of one hour for each question.

You are expected to record all your observations as soon as these observations are made, and to plan the presentation of the records so that it is not necessary to make a fair copy of them.

You are reminded of the need for good English and clear presentation in your answers.

Electronic calculators may be used.

You may lose marks if you do not show your working or if you do not use appropriate units.

Additional answer paper and graph paper should be used only if it becomes necessary to do so.

At the end of the examination, fasten all your work securely together.

The number of marks is given in brackets [] at the end of each question or part question.

For Exam	iner's Use
1	
2	
Total	

This document consists of 10 printed pages and 2 blank pages.



You may not need to use all of the materials provided.

- 1 In this experiment, you will investigate a system in equilibrium.
 - (a) Assemble the apparatus as shown in Fig. 1.1.

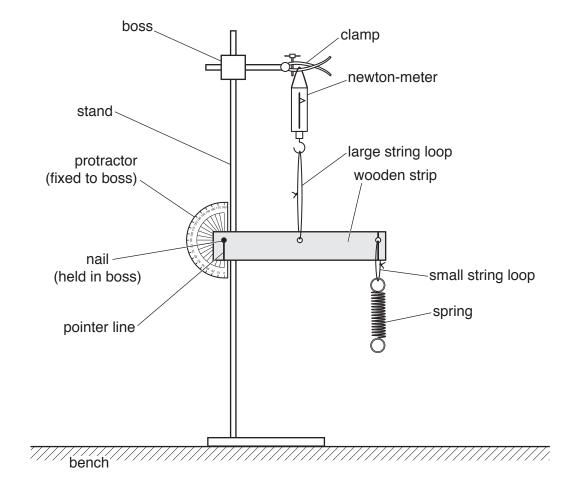


Fig. 1.1

- Adjust the apparatus so that the wooden strip is horizontal, the large string loop and newton-meter are vertical, and the pointer line is aligned with the zero line on the protractor.
- Measure and record the length L_0 of the coiled part of the spring, as shown in Fig. 1.2.

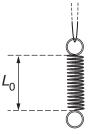


Fig. 1.2

 $L_0 =$ [1]

(b) • Pull the spring down a short distance, keeping the small string loop aligned with the line on the wooden strip, as shown in Fig. 1.3.

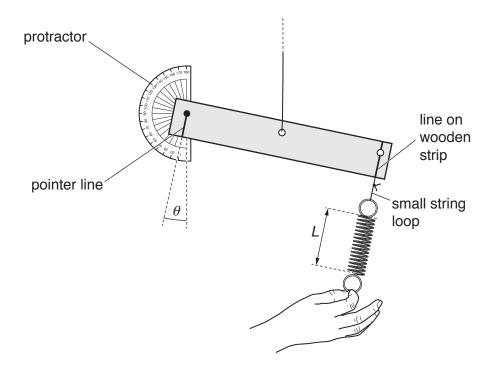


Fig. 1.3

•	Measure and red	ord the length I	L of the coiled se	ction of the spring,	as shown in Fig. 1.3.


ᆫ	_								 										 		 			 		

• Read and record the angle θ of the pointer line from the vertical, as shown in Fig. 1.3.

$\theta =$	 	 	
			[1]

(C)	and	eat (b) using different values of θ less than 45° until you have six sets of values of θ .	J
	Rec table	ord your results in a table. Include values of $(L-L_0)$ and values of $(\sin \theta)(\cos \theta)$ in your	r
	tabi	J.	
		[10]
(d)	(i)	Plot a graph of $(L-L_0)$ on the <i>y</i> -axis against $(\sin \theta)(\cos \theta)$ on the <i>x</i> -axis. [3]]
	(ii)	Draw the straight line of best fit. [1]
((iii)	Determine the gradient and <i>y</i> -intercept of this line.	
		gradient =	
		v-intercept =	

[2]



(e)	It is suggested	that the quantitie	s L and θ are	related by	the equation
-----	-----------------	--------------------	----------------------	------------	--------------

$$(L-L_0) = a (\sin \theta)(\cos \theta) + b$$

where *a* and *b* are constants.

Use your answers in (d)(iii) to determine the values of a and b. Give appropriate units.

a =	•••••	 	 	
b=		 	 	
				[2]

[Total: 20]

You may not need to use all of the materials provided.

- 2 In this experiment, you will investigate the motion of a hacksaw blade.
 - (a) Assemble the apparatus as shown in Fig. 2.1.

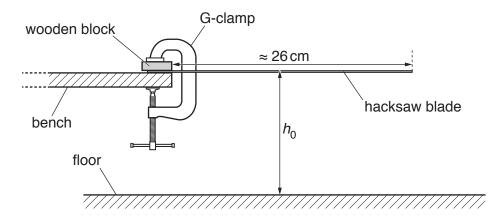


Fig. 2.1 (not to scale)

• The vertical distance from the floor to the top surface of the hacksaw blade is h_0 , as shown in Fig. 2.1.

Measure and record h_0 .

$$h_0 =$$
[1]

(b) (i) • Place the 100 g mass on the blade with its centre approximately 19 cm from the bench and tape it in position.

When released, the hacksaw blade will bend down, as shown in Fig. 2.2.

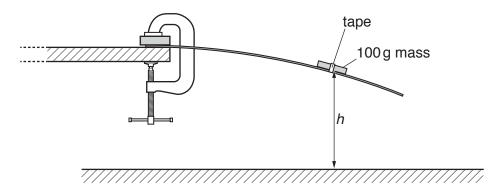


Fig. 2.2 (not to scale)

• The vertical distance from the floor to the top surface of the hacksaw blade at the centre of the mass is *h*.

Measure and record h.

(ii) Calculate y, where $y = h_0 - h$.

	<i>y</i> =	[1]
(c)	Estimate the percentage uncertainty in your value of y.	
	percentage uncertainty =	[1]
<i>(</i> 1)		
(d)	d) Push the end of the hacksaw blade down a small distance and then release it. Th oscillate.	e blade will
	Determine the period T of the oscillations.	
	T =	[0]
(0)		
(e)	 Move the slotted mass approximately 3 cm further from the bench and fix it w 	ш таре.
	 Measure and record h. 	
	h =	
	Repeat (b)(ii) and (d).	
	<i>y</i> =	
	<i>T</i> =	[3]
		[-]

		·
(f)	It is	suggested that the relationship between T and y is
		$T = c\sqrt{y}$
	whe	ere c is a constant.
	(i)	Using your data, calculate two values of <i>c</i> .
		first value of $c = \dots$
		second value of $c = \dots$
		[1]
	(ii)	Explain whether your results support the suggested relationship.
		[1]
(g)	The	eory suggests that an approximate value of the acceleration of free fall $oldsymbol{g}$ is given by
(9)	1110	$g = \frac{4\pi^2}{c^2} \ .$
		$g-c^2$
		ng your second value of c , calculate g . e an appropriate unit.

g =[1]

(h) (i)	Describe four sources of uncertainty or limitations of the procedure for this experiment.
	1
	2
	3
	4
(ii)	Describe four improvements that could be made to this experiment. You may suggest the use of other apparatus or different procedures.
	1
	2
	3
	4
	[4]

[Total: 20]

11

BLANK PAGE

BLANK PAGE

Permission to reproduce items where third-party owned material protected by copyright is included has been sought and cleared where possible. Every reasonable effort has been made by the publisher (UCLES) to trace copyright holders, but if any items requiring clearance have unwittingly been included, the publisher will be pleased to make amends at the earliest possible opportunity.

To avoid the issue of disclosure of answer-related information to candidates, all copyright acknowledgements are reproduced online in the Cambridge International Examinations Copyright Acknowledgements Booklet. This is produced for each series of examinations and is freely available to download at www.cie.org.uk after the live examination series.

Cambridge International Examinations is part of the Cambridge Assessment Group. Cambridge Assessment is the brand name of University of Cambridge Local Examinations Syndicate (UCLES), which is itself a department of the University of Cambridge.